
Revista de Antrapología, Ciencias de la Comunicación y de la Información, Filosofía, Lingüística y Sentidita, Problemas del Desarrollo, la Genria y la Renodogía

Alio 55, mayo 2013 Nº

Revisio de Chendes Homenes y Sociales 1880: 1002-1889 1880: 1887-1886 Depósito Legal pp 19840322046



Universitàni del Zuita Fecultari Experimente de Charotsa Departemento de Charotes Humanes Nemento - Venerosia

Opción, Año 35, No.89 (2019): 254-270 ISSN 1012-1587/ISSNe: 2477-9385

Owner power, deliberate strategy formulation, and strategic management accounting

Antonius Singgih Setiawan¹

¹Fakultas Bisnis Akuntansi Universitas Katolik Musi Charitas Indonesia singgih@ukmc.ac.id

Rahmawati Rahmawati²

²Fakultas Ekonomi Bisnis Universitas Sebelas Maret, Indonesia rahmawati fe@staff.uns.ac.id

Djuminah Djuminah³

³Fakultas Ekonomi Bisnis Universitas Sebelas Maret, Indonesia djuminah.feb@staff.uns.ac.id

Ari Kuncara Widagdo⁴

⁴Fakultas Ekonomi Bisnis Universitas Sebelas Maret, Indonesia widagdo1998@staff.uns.ac.id

Abstract

This research was conducted to identify the correlation between hotel owner power over the strategy formulation preference and the implementation of strategic management accounting, with the application of the sequential mixed-method approach. In the qualitative phase, 11 hotel managers and 2 hotel owners were interviewed. The result of the research demonstrates that a no controlling owner power will promote deliberate strategy formulation and the implementation of strategic management accounting. In conclusion, the preference of deliberate strategy formulation will promote the implementation of strategic management accounting on a larger scale.

Keywords: Owner Power, Deliberate Strategy Formulation.

Recibido: 10-11-2018 • Aceptado: 10-03-2019

Poder del dueño, formulación de estrategia deliberada y contabilidad de gestión estratégica

Resumen

Esta investigación se realizó para identificar la correlación entre el poder del propietario del hotel sobre la preferencia de formulación de la estrategia y la implementación de la contabilidad de gestión estratégica, con la aplicación del enfoque de método mixto secuencial. En la fase cualitativa, se entrevistó a 11 gerentes de hoteles y 2 dueños de hoteles. El resultado de la investigación demuestra que un poder de propietario no controlador promoverá la formulación de estrategias deliberadas y la implementación de la contabilidad de gestión estratégica. En conclusión, la preferencia por la formulación de estrategias deliberadas promoverá la implementación de la contabilidad de gestión estratégica en una escala mayor.

Palabras clave: poder del propietario, formulación de estrategia deliberada.

1. INTRODUCTION

There is a rapid growth of hotel industry in Sumatra during the last decade. Statistics Indonesia records that in the period of 5 years between 2012 and 2016, the growth of hotel industry in Sumatra increased by 38.74% and keeps increasing until 2018. However, the growth of hotel industry exceeded the occupancy rate that accounted for 48.44% in the period of 5 years between 2011-2015. The figure remained stagnant until 2017. Such data represents the situation of a

promising development of the hotel industry, yet leading to a dynamic and intense competition. The condition of the hotel industry in this island leads to the significance of a study that observes how the major stakeholders in the hotel industry anticipate the competition (Cadez and Guilding, 2008; Mazaro, 2018).

The models of research on the relationship between strategies, management accounting, and performance have been applied numerously, among others are by Cadez and Guilding (2008), up to the most recent ones by Cadez and Guilding (2008). Those researches focus mainly on the formal structure as the internal aspect of a company. The models applied in some of those researches, in fact, disregard the informal aspect that instead may operate as a significant feature that can impair the independence of management or company in determining strategic policies to follow.

The informal aspect of a business entity is related to external factors. One of the factors is national culture. Power distance is the operationalization of power-sharing relation and functions as a dimension of national culture concept. The contribution of power sharing in the hotel industry is expressed in the relation of power between the hotel owner and hotel operator. Several researchers have put their efforts to investigate the phenomena on the relationship between owner and management/operator, among others are Tur et al., (2001), Turner and Guilding (2013).

With that being said, there are three risk categories in the main phase of a hotel's life cycle, namely developmental risk, operational risk, and property devaluation risk. Hotel management or operator will tend to make the most of the capital expenditure in the interest of hotel performance. On the other hand, owners will demand minimum capital expenditure to earn more revenue for them in return (Ahmed, Umrani, Qureshi & Sarmad, 2018; Ali & Haseeb, 2019; Haseeb, Abidin, Hye, & Hartani, 2018; Haseeb., 2019).

2. LITERATURE REVIEW

2.1. The Relationship between Owner Power and Deliberate Strategy Formulation

The relationship between owner power and strategy formulation may be described from the perspective of the agency. The primary nature of this agency relationship involves power bargaining. Hotel management or operator will tend to make the most of the capital expenditure to deliver hotel performance. On the contrary, the hotel owner will promote capital saving to earn more revenue for the owner. The better the human capital capacity of a hotel's general manager, the greater the autonomy given by the hotel owner to perform their function effectively. The style of carrying on business will determine the formulation of the business plan (Abidin & Haseeb, 2018).

2.2. The Relationship between Owner Power and the Implementation of Strategic Management Accounting

The actual agency problem in the hotel industry comes when hotel owner and management/operator do not have a high congruency for the goals they want to achieve. Hotel owners with a narrow point of view that pursue the benefit of short-term goals will hinder the implementation of the advanced accounting instruments. Chen and Tan (2013) argue that foreign-owned companies and joint ventures in China are supported with high managerial skill and experience, a better resource, and high priority of diversification. As a matter of fact, local state-owned or private companies have just the opposite. On the other hand, the more power owners hold, the more reluctant they are to implement financial analysis instruments for the purpose of capital budgeting (Turner and Guilding, 2013; Chen and Tan, 2013).

2.3. The Relationship between Deliberate Strategy Formulation and Implementation of Strategic Management Accounting

Competitive strategy preference is a primary factor viewed as a trigger to promote the adoption of advanced accounting instruments. Several types of research were already conducted to observe such evidence, among others, are by Callahan and Gabriel (1998) who discovered that the strategy mapped out by the company is related to the application of specific management accounting instruments. The

concept of strategic management accounting is used to develop and monitor business strategy (Cadez and Guilding, 2008).

3. METHODOLOGY

This research was conducted with the sequential mixed-method approach. Qualitative phase was carried out in the first stage, and quantitative phase was conducted in the second stage. This approach was preferred to facilitate qualitative data in describing quantitative result in details.

4. QUALITATIVE PHASE

4.1. Qualitative Methodology

The first thing first in the qualitative phase is collecting qualitative information. The information in this stage was collected by conducting a semi-structured in-depth interview with 13 informants, with 11 of representing the management group, and 2 hotel owner. The interview was carried out in 1 to 2 hours, recorded with a voice recorder. During the interview, the researcher took importance notes concerning the information collected to confirm with the corresponding informants upon the closing of the interview. Information gathered from the interview is, first of all, information related to the use of

strategic management accounting. The instruments of semi-structured interview used to extract such information referred to the instrument of management accounting implementation.

4.2. Qualitative Result

In relation to the power of the hotel owners in putting pressure on the operator/ management to respond to their demand, information collected vary. Several informants provided the following feedback:

....in some ways, the owner holds a more controlling position in making a decision...they have a better bargaining power....in a context of coercive control......(General Manager B).

..... the owner will be more dominant than the operator if the owner is more competent than the operator....(General Manager Bz).

....in a context of coercive control, owners hold a more significant power compared to operators (Indriastuti, 2019; Amfanijoe et al., 2018).

The findings from the qualitative phase may serve as a basis to examine further the correlation between owner power, strategy formulation, and the implementation of management accounting in the quantitative phase. The qualitative analysis indicates that dominant owner power will lead to the preference of incidental strategy formulation. Dominant owner power will cause the pessimal use of strategic management accounting, vice versa. This indicates that there is a negative relationship between owner power with strategy

formulation preference and the implementation of strategic management accounting. Deliberate strategy formulation makes a positive impact on the use of strategic management accounting.

5. QUANTITATIVE PHASE

5.1. Quantitative Method

5.1.1. Population and Samples

Based on the searching, 395 star-rated hotels were found. Table I below displays the distribution of research questionnaire. The questionnaire was addressed to the general manager in each hotel.

5.1.2. Variables

Owner power is observed from the locus power, which is the comparison of owner power and operator or general manager power in influencing the policy of hotel operation. Owner power is represented based on coercive power, defined as the power exercised by owners to administer punishment to control the organization. The measurement of coercive power is adopted from the instrument developed by Turner and Guilding (2013). Respondents were asked to demonstrate their level of the agreement through a 6-level Likert scale, with 1 for strongly disagree and 6 for strongly agree. Deliberate strategy formulation is associated with the appraisal of an organization in

establishing strategies in a meticulous manner (Cadez and Guilding, 2008).

The instruments are developed according to the terminology introduced by Mintzberg. Respondents were asked to indicate their level of the agreement through a 6-level Likert scale, with 1 for strongly disagree and 6 for strongly agree. The implementation of strategic management accounting system involves the use of advanced management accounting techniques in company operation. The system is implemented using 11 instruments introduced by (Cadez and Guilding, 2008). Respondents were asked to indicate their implementation of management accounting techniques on a 6-point scale (Soo et al., 2019).

5.2. Quantitative Result

Structural Equation Modeling (SEM) using Partial Least Squares (PLS) was applied along with the use of Warp PLS version 5.0 software to conduct a qualitative analysis. However, prior to the testing of SEM-PLS, the data gathered by means of the survey using questionnaires required to be tested with data quality assessment. Questionnaires were distributed to identify 3 latent variables of the research, measured using the method of reflective measurement for the constructs. Table 3 signifies the result of validity and reliability of the research data, which clarifies that the composite reliability value of every construct is >0.7. Correspondingly, convergent validity (average

variance extracted) value of every construct is > 0.5 and the indicator reliability (loading) values of all constructs are > 0.7. Unquestionably, all construct indicators in this research are relevant.

Table 4 displays the result of discriminant validity testing on the measurement of construct instruments. The result indicates that the square root of each AVE is higher than the highest correlation value of other constructs. Based on the data shown in Table 3 and Table 4, the construct measurement in this research model is then valid and reliable. Thus, the data of this research is qualified for the subsequent testing. As stated in table 5, the values of APC, ARS, and AVIF respectively meet the criteria. The significance value of APC is < 0.001, and ARS is < 0.001, which are below 5% as required. The AVIF value of 1.177 satisfies as well the criteria of below 5.

This research model is then confirmed to be fit, thus qualified for further testing. Figure 2 clarifies that the correlation between owner power and strategy formulation has a coefficient β of -0.39 with pvalue of < 0.01 or in the α value of 1%. It signifies that there is a negative influence between those variables. Such negative influence is also found in owner power and the implementation of strategic management accounting for the correlation between them generates a coefficient β of -0.20 with p-value of < 0.01 or in the α value of 1%. The analysis also reveals that the correlation between strategy formulation and the implementation of strategic management accounting results in a coefficient β of 0.64 with p-value of < 0.01 or in the α value of 1%, assuming a positive correlation between the said variables.

6. DISCUSSION AND CONCLUSION

This research identifies the correlation between owner power over the preference for strategy formulation and the implementation of strategic management accounting. It also recognizes the correlation between strategy formulation and the implementation of strategic management accounting. Based on the mixed-method analysis, the qualitative findings observed with the application of SEM-PLS confirms the qualitative findings based on in-depth interviews with several hotel managers (Yang et al., 2019). The research findings reflect that, first, hotel owners with less dominant power compared to management/operator leads to the preference of deliberate strategy formulation (Chima and Kasim, 2018).

As the second finding, noncontrolling owner power will promote the implementation of a management accounting system on a larger scale, and vice versa. The confirmation for this finding is obtained from the quantitative analysis result which shows that the majority of hotels in Sumatra have implemented strategic management accounting to a relatively high extent. The finding also conveys the non-influential owner power towards the management in establishing a strategic policy of the hotel management the owners are responsible for. This finding supports the previous finding confirming that companies with openminded owners will encourage open management sustained with highly skillful and experienced managers, better resource availability, and high priority of diversification (Erdogan, 2016: Radhy, 2019).

The third finding reveals that the preference of deliberate strategy formulation will promote the implementation of strategic management accounting on a larger scale, and this applies the other way around. This finding is confirmed from the quantitative analysis result that specifies how deliberate strategy formulation is preferred by hotel companies in Sumatra, and the majority of hotel companies in the area have implemented strategic management accounting to a relatively high degree. This finding validates the other finding stating that formulation positively influences deliberate strategy implementation of strategic management accounting system (Cadez and Guilding, 2008). Such a strategy formulation represents intentional action by the company through frequent dialogue to discuss strategies to achieve effectiveness in the company.

The findings of this research present several significant implications. For researchers and academics, previous researches rarely organizational external factors identify that may influence organizational activities. This research portrays that owner power as the external element of a company is worth discussing in the context of the formal organizational study. As for hotel operator/management, the autonomy in managing hotel operation will be disrupted with the owners' short-term interest. Owner power becomes dominant enough to intervene with hotel operator/management when competence and experience of the operator/management are a concern. General managers, specifically, are required to improve their bargaining skill to obtain the managerial autonomy they need.

REFERENCES

- ABIDIN, I., & HASEEB, M. 2018. Malaysia-gcc bilateral trade, macroeconomic indicators and Islamic finance linkages: a gravity model approach. Academy of Accounting and Financial Studies Journal. Vol. 22, pp. 1-7. China.
- AHMED, U., UMRANI, W. A., QURESHI, M., & SAMAD, A. 2018. Examining the links between teachers support, academic efficacy, academic resilience, and student engagement in Bahrain. INTERNATIONAL JOURNAL OF ADVANCED AND APPLIED SCIENCES, Vol. 5, N° 9: 39-46. TAIWAN.
- ALI, A., & HASEEB, M. 2019. Radio frequency identification (RFID) technology as a strategic tool towards higher performance of supply chain operations in textile and apparel industry of Malaysia. Uncertain Supply Chain Management, Vol. 7, N° 2: 215-226. CANADA.
- AMFANIJOE, C., OKONKWO, L., & OSAGEDE, E. 2018. Sociodemographic Structures of Families as Predictors of Time Management by Working Housewives in the Federal Capital Territory (FCT), Abuja, Nigeria. International Journal of Social Sciences Perspectives. Vol. 3, N° 1: 1-6. USA.
- CADEZ, S., & GUILDING. C., 2008. An exploratory investigation of an integrated contingency model of strategic management accounting. Accounting, Organizations and Society. Vol. 33, N° 7–8: 836-863. Netherlands.
- CALLAHAN, C., & GABRIEL. E., 1998. The differential impact of accurate product cost information in imperfectly competitive markets: A theoretical and empirical investigation. Contemporary Accounting Research. Vol. 15, N° 4: 419–455. USA.
- CHEN, Z., & TAN, K., 2013. The impact of organization ownership structure on JIT implementation and production operations

- **performance**. International Journal of Operations & Production Management. Vol. 33, N° 9: 1202–1229. UK.
- CHIMA, P., & KASIM, U. 2018. Public-Private Partnership as a Strategy for E-Governance Funding in Africa: The Gains and the Pains. International Journal of Public Policy and Administration Research. Vol. 5, N° 2: 37-47. DOI: 10.18488/journal.74.2018.52.37.47. UK.
- ERDOGAN, A. 2016. Investigating the Demand of Small Hotel and Restaurant Businesses for Bank Financing: The Case of Turkey. Journal of Empirical Studies. Vol. 3, No 1: 1-6. USA.
- HASEEB, M., ABIDIN, I., HYE, Q., & HARTANI, N. 2018. The impact of renewable energy on economic well-being of malaysia: Fresh evidence from auto regressive distributed lag bound testing approach. International Journal of Energy Economics and Policy, Vol. 9, N° 1: 269-275. TURKEY.
- HASEEB., H., HARTANI., N., PAHI., M., NADEEM., H. 2019. Environmental analysis of the effect of population growth rate on supply chain performance and economic growth of indonesia. Ekoloji, Vol. 28: 107. TURKEY.
- INDRIASTUTI, H. 2019. Entrepreneurial inattentiveness, relational capabilities and value co-creation to enhance marketing performance. Giap journals. Vol 7. N° 3. India.
- MAZARO, R. 2018. **Outside in, Inside Out: Tourism Competitiveness and Brazilian Strategy Analysis**. Journal of Tourism Management Research, Vol. 5, N° 1: 68-80. USA
- RADHY, Z. H. (2019). **Application of Multiply Regression Linear Model and New Technology Method in Estimating Learning and Education of Students**. International Electronic Journal of Mathematics Education, 14(1), 87-90. https://doi.org/10.12973/iejme/3978
- SOO, M., SHELBY, R., & JOHNSON, K. 2019. **Optimizing the patient experience during breast biopsy.** Journal of Breast Imaging. wbz001, https://doi.org/10.1093/jbi/wbz001. UK.

- TUR, V., PEIRO, J., & RAMOS, J., 2001. Linking service structural complexity to customer satisfaction. International Journal of Service Industry Management. Vol. 12, N° 3: 295–306. UK.
- TURNER, M., & GUILDING, C., 2013. Capital budgeting implications arising from locus of hotel owner/operator power. International Journal of Hospitality Management. Vol. 35, N° 1: 261–273. UK.
- YANG, Y., PAN, T., & ZHANG, J. 2019. Global optimization of Norris derivative filtering with application for near-infrared analysis of serum urea nitrogen. Scientific Research Publishing. Vol 10. N° 5. China.

Table 1: Questionnaire Distribution

Description	Number of
	questionnaire
Number of a questionnaire distributed to the respondents	395
Number of respondents refusing to participate	(168)
Number of questionnaires returned incomplete	(3)
Number of questionnaires returned and analyzed	224
Response rate	56.71%

Table 2: Descriptive Statistics of Research Variables

Variable	Theoretical Score	Actual Score	Mean	SD
Implementation of strategic	11 – 66	22 - 66	51.49	10.12
management accounting	3 - 18	5 - 18	14.11	3.30
Deliberate strategy formulation	3 - 18	3 - 18	12.13	5.09
Owner power				

Table 3: The result of Data Validity and Reliability Testing

Research Variable	Loading	Composite Reliability	AVE
The implementation of		-	
Strategic Management			
Accounting	0.803	0.969	0.738
ABC	0.819		
LCC	0.861		
QC	0.853		
TC	0.899		
VC	0.808		
CC	0.909		
CPM	0.850		
CCA	0.895		
CPA	0.887		
BM	0.861		
IPM			
Deliberate Strategy	0.962	0.970	0.915
Formulation	0.941		
PS 2	0.967		
PS 3			
PS 4	0.980	0.987	0.963
Owner Power	0.985		
PP 1	0.978		
PP 2			
PP 3			

Table 4: Discriminant Validity of the Research Data Square roots of average variances extracted (AVEs) shown on diagonal

	·	1	2	3
1	The implementation of Strategic	0.859	_	
2	Management Accounting			
3	Deliberate strategy formulation	0.716***	0.957	
	Owner Power	-	-	0.981
		0.413***	0.369***	

^{***}significant to p < 0.01

Table 5: Model Fit and Quality Indices

Model Fit Item	Value	Criteria	Relevance
Average path coefficient (APC)	0.409, P < 0,001	P < 0.05	Relevant
Average R-squared (ARS)	0.350, P < 0.001	P < 0.05	Relevant
Average block VIF (AVIF)	1.177	AVIF < 5	Relevant

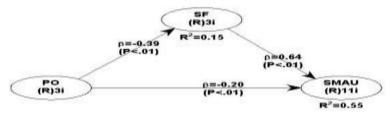


Figure 1: Structural Model of Research





Año 35, N° 89, (2019)

Esta revista fue editada en formato digital por el personal de la Oficina de Publicaciones Científicas de la Facultad Experimental de Ciencias, Universidad del Zulia

Maracaibo - Venezuela

www.luz.edu.ve www.serbi.luz.edu.ve produccioncientifica.luz.edu.ve

Owner power, deliberate strategy formulation, and strategic management accounting

by Leon Akbar

Submission date: 17-Apr-2020 04:40PM (UTC+0700)

Submission ID: 1299940359


File name: Owner_power,_deliberate_strategy.pdf (261.52K)

Word count: 3598 Character count: 20474

Revista de Antropología, Ciencias de la Comunicación y de la Información, Filosofía, Lingüística y Semiútica, Problemas del Desarrollo, la Ciencia y la Tecnología

Alio 55, mayo 2010 N

Deviate de Cienates Numeros y Socieles 1880: 1012-1689 1880: 2077-6686 Depósito Legal po 1809/08220-66



Universidad del Zalia Feculiad Expedimental de Ciencias Departemento de Ciencias Humanas Maracallos - Venezacio

Opción, Año 35, No.89 (2019): 254-270 ISSN 1012-1587/ISSNe: 2477-9385

Owner power, deliberate strategy formulation, and strategic management accounting

Antonius Singgih Setiawan¹

¹Fakultas Bisnis Akuntansi Universitas Katolik Musi Charitas Indonesia singgih@ukmc.ac.id

Rahmawati Rahmawati²

²Fakultas Ekonomi Bisnis Universitas Sebelas Maret, Indonesia rahmawati_fe@staff.uns.ac.id

19 juminah Djuminah³

³Fakultas Ekonomi Bisnis Universitas Sebelas Maret, Indonesia djuminah.feb@staff.uns.ac.id

A9i Kuncara Widagdo4

⁴Fakultas Ekonomi Bisnis Universitas Sebelas Maret, Indonesia widagdo1998@staff.uns.ac.id

Abstract

This research was conducted to identify the correlation betwell hotel owner power over the strategy formulation preference and the implementation of strategic management accounting, with the application of the sequential mixed-method approach. In the qualitative phase, 11 hotel managers and 2 hotel owners were interviewed. The result of the research day onstrates that a no controlling owner power will promote deliberate strategy formulation and the implementation of strategic management accounting. In conclusion, the preference of deliberate strategy formulation will promote the implementation of strategic management accounting on a larger scale.

Keywords: Owner Power, Deliberate Strategy Formulation.

Recibido: 10-11-2018 • Aceptado: 10-03-2019

Poder del dueño, formulación de estrategia deliberada y contabilidad de gestión estratégica

Resumen

Esta investigación se realizó para identificar la correlación entre el poder del propietario del hotel sobre la preferencia de formulación de la estrategia y la implementación de la contabilidad de gestión estratégica, con la aplicación del enfoque de método mixto secuencial. En la fase cualitativa, se entrevistó a 11 gerentes de hoteles y 2 dueños de hoteles. El resultado de la investigación demuestra que un poder de propietario no promoverá la formulación de estrategias deliberadas y la implementación de la contabilidad de gestión estratégica. En conclusión, la propietario por la formulación de estrategias deliberadas promoverá la implementación de la contabilidad de gestión estratégica en una escala mayor.

Palabras clave: poder del propietario, formulación de estrategia deliberada.

1. INTRODUCTION

There is a rapid growth of hotel industry in Sumatra during the last decade. Statistics Indonesia records that in the period of 5 years between 2012 and 2016, the growth of hotel industry in Sumatra increased by 38.74% and keeps increasing until 2018. However, the growth of hotel industry exceeded the occupancy rate that accounted for 48.44% in the period of 5 years between 2011-2015. The figure remained stagnant until 2017. Such data represents the situation of a

promising development of the hotel industry, yet leading to a dynamic and intense competition. The condition of the hotel industry in this island leads to the significance of a study that observes how the major stakeholders in the hotel industry anticipate the competition (Cadez and Guilding, 2008; Mazaro, 2018).

The models of research on the relationship between strategies, management accounting, and performance have been applied numerously, among others are by Cadez and Guilding (2008), up to the most recent ones by Cadez and Guilding (2008). Those researches focus mainly on the formal structure as the internal aspect of a company. The models applied in some of those researches, in fact, disregard the informal aspect that instead may operate as a significant feature that can impair the independence of management or company in determining strategic policies to follow.

The informal aspect of a business entity is related to external factors. One of the factors is national culture. Power distance is the operationalization of power-sharing relation and functions as a dimension of national culture concept. The contribution of power sharing in the hotel industry is expressed in the relation of power between the hotel owner and hotel operator. Several researchers have put their efforts to investigate the phenomena on the relationship between owner and management/operator, among others are Tur et al., (2001), Turner and Guilding (2013).

With that being said, there are three risk categories in the main phase of a hotel's life cycle, namely developmental risk, operational risk, and property devaluation risk. Hotel management or operator will tend to make the most of the capital expenditure in the interest of hotel performance. On the other hand, owners will demand minimum capital expenditure to earn more revenue for them in return (Ahmed, Umrani, Qureshi & Sarmad, 2018; Ali & Haseeb, 2019; Haseeb, Abidin, Hye, & Hartani, 2018; Haseeb., 2019).

2. LITERATURE REVIEW

2.1. The Relationship between Owner Power and Deliberate Strategy Formulation

The relationship between owner power and strategy formulation may be described from the perspective of the agency. The primary nature of this agency relationship involves power bargaining. Hotel management or operator will tend to make the most of the capital expenditure to deliver hotel performance. On the contrary, the hotel owner will promote capital saving to earn more revenue for the owner. The better the human capital capacity of a hotel's general manager, the greater the autonomy given by the hotel owner to perform their function effectively. The style of carrying on business will determine the formulation of the business plan (Abidin & Haseeb, 2018).

2.2. The Relationship between Owner Power and the Implementation of Strategic Management Accounting

The actual agency problem in the hotel industry comes when hotel owner and management/operator do not have a high congruency for the goals they want to achieve. Hotel owners with a narrow point of view that pursue the benefit of short-term goals will hinder the implementation of the advanced accounting instruments. Chen and Tan (2013) argue that foreign-owned companies and joint ventures in China are supported with high managerial skill and experience, a better resource, and high priority of diversification. As a matter of fact, local state-owned or private companies have just the opposite. On the other hand, the more power owners hold, the more reluctant they are to implement financial analysis instruments for the purpose of capital budgeting (Turner and Guilding, 2013; Chen and Tan, 2013).

2.3. The Relationship between Deliberate Strategy Formulation and Implementation of Strategic Management Accounting

Competitive strategy preference is a primary factor viewed as a trigger to promote the adoption of advanced accounting instruments. Several types of research were already conducted to observe such evidence, among others, are by Callahan and Gabriel (1998) who discovered that the strategy mapped out by the company is related to the application of specific management accounting instruments. The

concept of strategic management accounting is used to develop and monitor business strategy (Cadez and Guilding, 2008).

3. METHODOLOGY

This research was conducted with the sequential mixed-method approach. Qualitative phase was carried out in the first stage, and quantitative phase was conducted in the second stage. This approach was preferred to facilitate qualitative data in describing quantitative result in details.

4. QUALITATIVE PHASE

4.1. Qualitative Methodology

The first thing first in the qualitative phase is collecting qualitative information. The information in this stage was collected by conducting a semi-structured in-depth interview with 13 informants, with 11 of representing the management group, and 2 hotel owner. The interview was carried out in 1 to 2 hours, recorded with a voice recorder. During the interview, the researcher took importance notes concerning the information collected to confirm with the corresponding informants upon the closing of the interview. Information gathered from the interview is, first of all, information related to the use of

strategic management accounting. The instruments of semi-structured interview used to extract such information referred to the instrument of management accounting implementation.

4.2. Qualitative Result

In relation to the power of the hotel owners in putting pressure on the operator/ management to respond to their demand, information collected vary. Several informants provided the following feedback:

....in some ways, the owner holds a more controlling position in making a decision...they have a better bargaining power....in a context of coercive control......(General Manager B).

..... the owner will be more dominant than the operator if the owner is more competent than the operator....(General Manager Bz).

....in a context of coercive control, owners hold a more significant power compared to operators (Indriastuti, 2019; Amfanijoe et al., 2018).

The findings from the qualitative phase may serve as a basis to examine further the correlation between owner power, strategy formulation, and the implementation of management accounting in the quantitative phase. The qualitative analysis indicates that dominant owner power will lead to the preference of incidental strategy formulation. Dominant owner power will cause the pessimal use of strategic management accounting, vice versa. This indicates that there is a negative relationship between owner power with strategy

formulation preference and the implementation of strategic management accounting. Deliberate strategy formulation makes a positive impact on the use of strategic management accounting.

5. QUANTITATIVE PHASE

5.1. Quantitative Method

5.1.1. Population and Samples

Based on the searching, 395 star-rated hotels were found. Table I below displays the distribution of research questionnaire. The questionnaire was addressed to the general manager in each hotel.

5.1.2. Variables

Owner power is observed from the locus power, which is the comparison of owner power and operator or general manager power in influencing the policy of hotel operation. Owner power is represented based on coercive power, defined as the power exercised by owners to administer punishment to control the organization. The measurement of coercive power is adopted from the instrument developed by Turner and Guilding (2013). Respondents were asked to demonstrate their level of the agreement through a 6-level Likert scale, with 1 for strongly disagree and 6 for strongly agree. Deliberate strategy formulation is associated with the appraisal of an organization in

establishing strategies in a meticulous manner (Cadez and Guilding, 2008).

The instruments are developed according to the terminology introduced by Mintzberg. Respondents were asked to indicate their level of the agreement through a 6-level Likert scale, with 1 for strongly disagree and 6 for strongly agree. The implementation of strategic management accounting system involves the use of advanced management accounting techniques in company operation. The system is implemented using 11 instruments introduced by (Cadez and Guilding, 2008). Respondents were asked to indicate their implementation of management accounting techniques on a 6-point scale (Soo et al., 2019).

52. Quantitative Result

Structural Equation Modeling (SEM) using Partial Least Squares (PLS) was applied along with the use of Warp PLS version 5.0 software to conduct a qualitative analysis. However, prior to the testing of SEM-PLS, the data gathered by means of the survey using questionnaires required to be tested with data quality assessment. Questionnaires were distributed to identify 3 latent variables of the research, measured using the method of reflective measurement for the constructs. Table 3 signifies the result of validity and reliability of the research data, which clarifies that the composite reliability value of every construct is >0.7. Correspondingly, convergent validity (average

variance extracted) value of every construct is > 0.5 and the indicator reliability (loading) values of all constructs are > 0,7. Unquestionably, all construct indicators in this research are relevant.

Table 4 displays the result of discriminant validity testing on the measurement of construct instruments. The result indicates that the square root of each AVE is higher than the highest correlation value of other constructs. Based on the data shown in Table 3 and Table 4, the construct measurement in this research model is then valid and reliable. Thus, the data of this research is qualified for the subsequent testing. As stated in table 5, the values of APC, ARS, and AVIF respectively meet the criteria. The significance value of APC is < 0.001, and ARS is < 0.001, which are below 5% as required. The AVIF value of 1.177 satisfies as well the criteria of below 5.

This research model is then confirmed to be fit, thus qualified for further testing. Figure 2 clarifies that the correlation between owner power and strategy formulation has a coefficient β of -0.39 with pvalue of < 0.01 or in the α value of 1%. It signifies that there is a negative influence between those variables. Such negative influence is also found in owner power and the implementation of strategic management accounting for the correlation between them generates a coefficient β of -0.20 with p-value of < 0.01 or in the α value of 1%. The analysis also reveals that the correlation between strategy formulation and the implementation of strategic management accounting results in a coefficient β of 0.64 with p-value of < 0.01 or in the α value of 1%, assuming a positive correlation between the said variables.

6. DISCUSSION AND CONCLUSION

This research identifies the correlation between owner power over the preference for strategy formulation and the implementation of strategic management accounting. It also recognizes the correlation between strategy formulation and the implementation of strategic management accounting. Based on the mixed-method analysis, the qualitative findings observed with the application of SEM-PLS confirms the qualitative findings based on in-depth interviews with several hotel managers (Yang et al., 2019). The research findings reflect that, first, hotel owners with less dominant power compared to management/operator leads to the preference of deliberate strategy formulation (Chima and Kasim, 2018).

As the second finding, noncontrolling owner power will promote the implementation of a management accounting system on a larger scale, and vice versa. The confirmation for this finding is obtained from the quantitative analysis result which shows that the majority of hotels in Sumatra have implemented strategic management accounting to a relatively high extent. The finding also conveys the non-influential owner power towards the management in establishing a strategic policy of the hotel management the owners are responsible for. This finding supports the previous finding confirming that companies with openminded owners will encourage open management sustained with highly skillful and experienced managers, better resource availability, and high priority of diversification (Erdogan, 2016: Radhy, 2019).

The third finding reveals that the preference of deliberate strategy formulation will promote the implementation of strategic management accounting on a larger scale, and this applies the other way around. This finding is confirmed from the quantitative analysis result that specifies how deliberate strategy formulation is preferred by hotel companies in Sumatra, and the majority of hotel companies in the area have implemented strategic management accounting to a relatively high degree. This finding validates the other finding stating that deliberate strategy formulation positively influences implementation of strategic management accounting system (Cadez and Guilding, 2008). Such a strategy formulation represents intentional action by the company through frequent dialogue to discuss strategies to achieve effectiveness in the company.

The findings of this research present several significant implications. For researchers and academics, previous researches rarely organizational identify external factors that may influence organizational activities. This research portrays that owner power as the external element of a company is worth discussing in the context of the formal organizational study. As for hotel operator/management, the autonomy in managing hotel operation will be disrupted with the owners' short-term interest. Owner power becomes dominant enough to intervene with hotel operator/management when competence and experience of the operator/management are a concern. General managers, specifically, are required to improve their bargaining skill to obtain the managerial autonomy they need.

Owner Power, Deliberate Strategy Formulation, and Strategic Management Accounting

4

REFERENCES

- ABIDIN, I., & HASEEB, M. 2018. Malaysia-gcc bilateral trade, macroeconomic indicators and Islamic finance linkages: a gravity model approach. Academy of Accounting and Financial Studies Journal. Vol. 22, pp. 1-7. China.
- AHMED, U., UMRANI, W. A., QURESHI, M., & SAMAD, A. 2018. Examining the links between teachers support, academic efficacy, 30 ademic resilience, and student engagement in Bahrain. INTERNATIONAL JOURNAL OF ADVANCED AND APPLIED SCIENCES, Vol. 5, No 9: 39-46. TAIWAN.
- ALI, A., & HASEEB, M. 2019. Radio frequency identification (RFID) technology as a strategic tool towards higher performance of supply chain operations in textile and apparel industry of Malaysia. Uncertain Supply Chain Management, Vol. 7, N° 2: 215-226. CANADA.
- AMFANIJOE, C., OKO KWO, L., & OSAGEDE, E. 2018.

 Sociodemographic Structures of Families as Predictors of Time Management by Working Housewives in the Federal Capital Territory (FCT), Abuja, Nigeria. International Journal of Social Sciences Perspectives. Vol. 3, N° 1: 1-6. USA.
- CADEZ, S., & GUILDING. C., 2008. An exploratory investigation of an integrated contingency model of strategic management accounting. Accounting, Organizations and Society. Vol. 33, N° 7–8: 836-863. Netherlands.
- CALLAHAN, C., & GABRIEL. E., 1998. The differential impact of accurate product cost information in imperfectly competitive markets:

 A theoretical and empirical investigation. Contemporary Accounting Research. Vol. 15, N° 4: 419–455. USA.
- CHEN, Z., & TAN, K., 2013. The impact of organization ownership structure on JIT implementation and production operations

- **performance**. International Journal of Operations & Production Management. Vol. 33, N° 9: 1202–1229. UK.
- CHIMA, P., & KASIM, U. 2018. Public-Private Partnership as a Strategy for E-Governance Funding of Africa: The Gains and the Pains. International Journal of Public Policy and Administration Research. Vol. 5, N° 2: 37-47. DOI: 10.18488/journal.74.2018.52.37.47. UK.
- ERDOGAN, A. 2016. Investigating the Demand of Small Hotel and Restaurant Businesses for Bank Financing: The Case of Turkey. Journal of Empirical Studies. Vol. 3, N° 1: 1-6, USA.
- HASEEB, M., ABIDIN, I., HYE, Q., & HARTANI, N. 2018. The impact of renewable energy on economic well-being of malaysia: Fresh evidence from auto regressive distributed lag bound testing approach. International Journal of Energy Economics and Policy, Vol. 9, N° 1: 269-275. TURKEY.
- HASEEB., H., HARTANI., N., PAHI., M., NADEEM., H. 2019. Environmental analysis of the effect of population growth rate on supply chain performance and economic growth of indonesia. Ekoloji, Vol. 28: 107. TURKEY.
- INDRIASTUTI, H. 2019. Entrepreneurial inattentiveness, relational capabilities and value co-creation to enhance marketing performance. Giap journals. Vol 7. N° 3. India.
- MAZARO, R. 2018. Outside in, Inside Out: Tourism

 Competitiveness and Brazilian Strategy Analysis. Journal of
 Tourism Management Research, Vol. 5, No 1: 68-80. USA
- RADHY, Z. H. (2019). Application of Multiply Regression Linear Model and New Technology Method in Estimating Learning and Education of Students. International Electronic Journal of Mathematics Education, 14(1), 87-90. https://doi.org/10.12973/iejme/3978
- SOO, M., SHELBY, R., & JOHNSON, K. 2019. Optimizing the patient experience during breast biopsy. Journal of Breast Imaging. wbz001, https://doi.org/10.1093/jbi/wbz001. UK.

Owner Power, Deliberate Strategy Formulation, and Strategic Management Accounting

10

- TUR, V., PEIRO, J., & RAMOS, J., 2001. Linking service structural complexity to customer satisfaction. International Journal of Service Industry 15 anagement. Vol. 12, N° 3: 295–306. UK.
- TURNER, M., & GUILDING, C., 2013. Capital budgeting implications arising from locus of hotel owner/operator power. International Journal of Hospitality Management. Vol. 35, N° 1: 261–273. UK.

YANG, Y., PAN, T., & ZHANG, J. 2019. Global optimization of Norris derivative filtering with application for near-infrared analysis of serum urea nitrogen. Scientific Research Publishing. Vol 10. N° 5. China.

Table 1: Questionnaire Distribution

Description	Number of questionnaire
Number of a questionnaire distributed to the respondents	395
Number of respondents refusing to participate	(168)
Number of questionnaires returned incomplete	(3)
Number of questionnaires returned and analyzed	224
Response rate	56.71%

Table 2: Descriptive Statistics of Research Variables

Variable	Theoretical Score	Actual Score	Mean	SD
Implementation of strategic	11 – 66	22 - 66	51.49	10.12
management accounting	3 - 18	5 - 18	14.11	3.30
Deliberate strategy formulation	3 - 18	3 - 18	12.13	5.09
Owner power				

Table 3: The result of Data Validity and Reliability Testing

Research Variable	Loading	Composite Reliability	AVE
The implementation of			
Strategic Management			
Accounting	0.803	0.969	0.738
ABC	0.819		
LCC	0.861		
QC	0.853		
TC	0.899		
VC	0.808		
CC	0.909		
CPM	0.850		
CCA	0.895		
CPA	0.887		
BM	0.861		
IPM			
Deliberate Strategy	0.962	0.970	0.915
Formulation	0.941		
PS 2	0.967		
PS 3			
PS 4	0.980	0.987	0.963
Owner Power	0.985		
PP 1	0.978		
PP 2			
PP 3			

Owner Power, Deliberate Strategy Formulation, and Strategic Management Accounting

Table 4: Discriminant Validity of the Research Data

Sam	oro roote	of average	vorionose	avtracted	AVE	choven on diagonal
Squ	are roots	or average	variances	extracted	(AVES)) shown on diagonal

	-	1	2	3
1	The implementation of Strategic	0.859		
2	Management Accounting			
3	Deliberate strategy formulation	0.716***	0.957	
	Owner Power	-	-	0.981
		0.413***	0.369***	

***significant to p < 0.01

Table 5: Model Fit and Quality Indices

Model Fit Item	27 Value	29 teria	Relevance
Average path coefficient (APC)	0.409, P < 0.001	P < 0.05	Relevant
Average R-squared (ARS)	0.350, P < 0.001	P < 0.05	Relevant
Average block VIF (AVIF)	1.177	AVIF < 5	Relevant

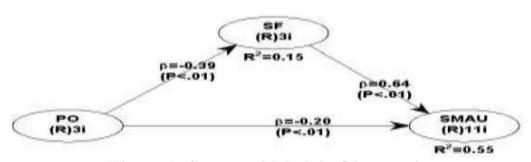


Figure 1: Structural Model of Research



opción Revista de Ciencias Humanas y Sociales

Año 35, N° 89, (2019)

Esta revista fue editada en formato digital por el personal de la Ofic 20 de Publicaciones Científicas de la Facultad Experimental de Ciencias, Universidad del Zulia.

Maracaibo - Venezuela

www.luz.edu.ve www.serbi.luz.edu.ve

produccioncientifica.luz.edu.ve

Owner power, deliberate strategy formulation, and strategic management accounting

man	agement a	accounting			
ORIGINA	ALITY REPORT				
	6% RITY INDEX	9% INTERNET SOURCES	9% PUBLICATIONS	10% STUDENT PA	APERS
PRIMAR	Y SOURCES				
1	MUSIBA RENEWAND EC ECONOI	RA NEPAL, HAM U. "ENERGY SE ABLE, NON-REN ONOMIC GROW MIES: NEW INSI c Review, 2020	CURITY, IEWABLE EN 'TH IN ASEAN	ERGY N	1 %
2	Submitte Student Paper	ed to King's Own	Institute		1%
3	Marwa R "SENTR ORGANI IMPLICA	Khalid, Dewan Nefaat Mahmoud EPRENEURIAL ZATIONAL PER TIONS FOR FU	Ahmed. TRAINING AN FORMANCE: TURE", Huma	ID .	1%
4	WWW.UM				1%
5	search.c	rossref.org			1%
6	btechndo	course.blogspot.c	om		1%

Submitted to Westminster International College -Kuala Lumpur

Student Paper

onlineacademicpress.com Internet Source

9	Nurul Istiqomah, Izza Mafruhah, Nunung Sri Mulyani, Dewi Ismoyowati, Kresno Sarosa Pribadi. "Pengembangan Batik Bermotif Local Wisdom Dalam Upaya Peningkatan Pendapatan Masyarakat di Kabupaten Ngawi", JPPM (Jurnal Pengabdian dan Pemberdayaan Masyarakat), 2020 Publication	1%
10	Miguel Ángel Mañas Rodríguez, Yolanda Estreder, Vicente Martinez-Tur, Pedro Antonio Díaz-Fúnez, Vicente Pecino-Medina. "A positive spiral of self-efficacy among public employees", Personnel Review, 2020	1%
11	Submitted to Universiti Sains Malaysia Student Paper	1%
12	European Business Review, Volume 15, Issue 3 (2006-09-19) Publication	1%
13	m.scirp.org Internet Source	1%
14	Submitted to RMIT University Student Paper	1%
15	www.griffith.edu.au Internet Source	1%
16	www.pakinsight.com Internet Source	1%
17	www.econstor.eu Internet Source	1%
18	Submitted to University of Sunderland Student Paper	1%
19	es.scribd.com Internet Source	1%

20	creativecommons.org Internet Source	<1%
21	yadda.icm.edu.pl Internet Source	<1%
22	Submitted to Mount Kenya University Student Paper	<1%
23	Submitted to University of Al-Qadisiyah Student Paper	<1%
24	academic.oup.com Internet Source	<1%
25	Rodrigo Villanueva-Ponce, Jorge Luis Garcia-Alcaraz, Guillermo Cortes-Robles, Jaime Romero-Gonzalez et al. "Impact of suppliers' green attributes in corporate image and financial profit: case maquiladora industry", The International Journal of Advanced Manufacturing Technology, 2015 Publication	<1%
26	Oussama Saoula, Muhammad Fareed, Rawiyah Abd Hamid, Hussein Mohammed Esmail Abu Al-Rejal, Saiful Azizi Ismail. "THE MODERATING ROLE OF JOB EMBEDDEDNESS ON THE EFFECT OF ORGANISATIONAL JUSTICE AND ORGANISATIONAL LEARNING CULTURE ON TURNOVER INTENTION: A CONCEPTUAL REVIEW", Humanities & Social Sciences Reviews, 2019 Publication	<1%
27	core.ac.uk Internet Source	<1%
28	Critical Perspectives on International Business, Volume 9, Issue 1-2 (2013-05-27)	<1%



Martin Dandira. "Strategy in crisis: knowledge vacuum in practitioners", Business Strategy Series, 2012

Publication

Exclude quotes Off Exclude matches Off

Exclude bibliography Off

LEMBAR HASIL PENILAIAN SEJAWAT SEBIDANG ATAU PEER REVIEW KARYA ILMIAH: JURNAL ILMIAH*

Judul Karya Ilmiah (artikel)	:	Owner Power, Deliberate Strateg	y F	ormulation, and Strategic Management Accounting		
Jumlah Penulis	;	: 4 Orang (Antonius Singgih Setiawan, Rahmawati, Djuminah, Ari Kuncara Widagdo)				
Status Pengusul	:	Penulis pertama / penulis ke 4 / p	enu	lis korespondasi**		
Identitas Jurnal Ilmiah	:	a. Nama Jurnal	:	OPCION - Terindeks Scopus - Q3		
		b. Nomor ISSN	:	ISSN: 1012 – 1587 ISSNe: 2477 - 9385		
		c. Volume,nomor,bulan,tahun	:	Vol. 18, No. 2, Tahun 2017		
		d. Penerbit	:	Universidad del Zulia		
		e. DOL artikel (jika ada)	:			
		f. Alamat web Jurnal	:	https://produccioncientificaluz.org/index.php/opcion/article/view/24415/24862		
	g. Terikdeks di Scimagojr/Thomson Reuter ISI knowledge at					
Kategori Publikasi Jurnal Ilmia	ıh	: Jurnal Ilmiah Internasio	onal	/ Internasional bereputasi.**		
(beri * pada kategori yang tepat	t)	Jurnal Ilmiah Nasional		akreditasi sional terindeks di DOAJ, CABI, COPERNICUS**		
		Jurnai Hmian Nasionali	INd	Sional termideks di DOAJ, CABI, COPERNICOS		

Hasil Penilaian Poor Review .

		Nilai Maks			
Komponen Yang Dinilai		Internasional/ Internasional bereputasi**	Nasional Terakreditasi	Nasional ***	Nilai Akhir Yang Diperoleh
a.	Kelengkapan unsur isi artikel (10%)	4			3.5
b.	Ruang lingkup dan kedalaman pembahasan (30%)	12			11
c.	Kecukupan dan kemutahiran data/informasi dan metodologi (30%)	12			11.5
d.	Kelengkapan unsur dan kualitas terbitan/jurnal (30%)	12			11
	Total = (100%)	40			37

Catatan Penilaian artikel oleh Reviewer:

a. Kelengkapan dan kesesuaian unsur isi artikel:

Artikel ini memiliki kelengkapan dan kesesuaian unsur yang baik. Hal ini ditandai dengan adanya bagian pendahuluan, review literatur, metodologi (kualitatif dan kuantitatif), diskusi dan kesimpulan. Meskipun menggunakan dua metode, penyajian kedua metode terlihat runtut dan mudah dipahami.

- b. Ruang lingkup dan kedalaman pembahasan: Pembahasan cukup lengkap dan mendalam. Pada bagian diskusi, penulis berusaha menyinkronkan hasil penelitian kualitatif dan kuantitatif menjadi sebuah hasil diskusi yang komprehensif.
- c. Kecukupan dan pemutakhiran data/informasi dan metodologi: Artikel ini menggunakan pendekatan metode campuran, yaitu kualitatif dan kuantitatif. Penulis mengumpulkan data primer berupa wawancara pada tahap kualitatif diikuti dengan penyebaran kuesioner pada tahap kuantitatif. Selain itu, model yang dikembangkan adalah Structural Equation Modelling yang diuji dengan PLS. Oleh karena itu, menurut saya, kecukupan data dan kemutakhiran dan metodologinya adalah sangat baik.
- d. Kelengkapan unsur dan kualitas terbitan: Artikel ini diterbitkan dalam jurnal asing yang berkualitas baik, yaitu terindeks SCOPUS (Q3). Selain itu, jurnal tersebut juga diterbitkan oleh institusi yang resmi, yaitu Universidad Del Zulia.
- e. Indikasi Plagiat:

Artikel ini tidak memiliki indikasi plagiat, karena uji kemiripannya adalah 16 persen.

f. Kesesuaian bidang ilmu:

Topik penelitian ini adalah strategic management accouting yang sangat sesuai dengan bidang penulis, yaitu akuntansi.

Prof. Drs. Djoko Suhardjanto, M.Com.(Hons)., Ph.D., Ak NIP. 196302031989031006

Jabatan : Guru Besar

Pangkat, Gol Ruang : Pembina Utama Muda/IVc

: Fakultas Ekonomi dan Bisnis Unit Kerja

Bidang Ilmu

^{*}Dinilai oleh dua Reviewer secara terpisah

^{**}Coret yang tidak perlu

^{***}Nasional/terindeks di DOAJ,CABI,Copernicus

LEMBAR

HASIL PENILAIAN SEJAWAT SEBIDANG ATAU PEER REVIEW KARYA ILMIAH: JURNAL ILMIAH*

Owner Power, Deliberate Strategy Formulation, and Strategic Management Accounting

Judul Karya Ilmiah (artikel)

Jun	nlah Penulis	: 4 Orang (Antonius Singgih Setia	wan, Rahmawati, I	Djuminah, Ari Ku	ıncara Wida	igdo)		
Sta	tus Pengusul	: Penulis pertama / penulis ke 4 / p	enulis koresponda	si**				
Ide	ntitas Jurnal Ilmiah	: a. Nama Jurnal	: OPCION - 7	Terindeks Scopus	- Q3			
		b. Nomor ISSN	: ISSN: 1012 -	-1587 ISSNe: 2	2477 - 9385			
		c. Volume,nomor,bulan,tahun	: Vol. 18, No.	2, Tahun 2017				
		d. Penerbit	: Universidad	del Zulia				
		e. DOL artikel (jika ada)						
		f. Alamat web Jurnal	: https://produ	ccioncientificaluz	.org/index.ph	p/opcion/article/		
			view/24415/2	24862				
		g. Terikdeks di Scimagojr/Tho			di	**		
V								
	egori Publikasi Jurnal Ilmiah	Jurnal Ilmiah Internasio		i bereputasi.**				
(be	ri * pada kategori yang tepat)	Jurnal Ilmiah Nasional		adi DOAT CARI	CODEDNIC	TIC**		
		Jurnai Ilmian Nasional	/Nasional terindek	s di DOAJ, CABI	, COPERNIC	205**		
Has	sil Penilaian Peer Review:							
				imal Jurnal Ilmi	ah 40			
	Kon	nponen	Internasional/	Nasional		Nilai Akhir		
	Vano	g Dinilai	Internasional bereputasi**	Terakreditasi	Nasional	Yang		
	Tang	, Dilliai	Dereputasi	П	П	Diperoleh		
					Ш	2-		
a.	Kelengkapan unsur isi artik		4			5,5		
b.	Ruang lingkup dan kedalan		12			/O,.t		
c.	Kecukupan dan kemutahira	n data/informasi dan metodologi	12			-77,5		
	(30%)	A CONTRACTOR OF THE CONTRACTOR						
d.	Kelengkapan unsur dan kua	ılitas terbitan/jurnal (30%)	12			10,5		
	Total = (100%)		40			36		
	Nilai Pengusul = (40% x 3	(Penulis Keempat)						
		*			The state of the s	Constitution and the		
Ca	tatan Penilaian artikel oleh	Reviewer:		0 , 0	4.			
a. k	Kelengkapan dan kesesuaian u	unsur isi artikel: Unsur artikel wantitatif dan walitatif dan walitatif dan kualitatif dan h	mi asvai dar	Lengtap. Ten	ulis ming	graquer -		
	pandileatein cappyron l	ventilatif dan walltatif dar	telah tercern	nin or isi art	ill. Tenv	his munyagi ber		
	pentah wan, teor, pe	ATTURED WALTER TOUR W	out rapt, in	100 100 100 1100	al dan w	Wimpviau		
b. F	Ruang lingkup dan kedalaman	pembahasan: Lyang linglu	p artibel in	culeup bail	dan me	ndalea.		
4	Penulis mompu meni	n pembahasan: Ryang linglu yajikan argunintasi yar atagi dan alumansi n data/informasi dan metodologi: K	og baik terl	ait butung	an antar	e owner		
	power, tormulasi stor	aten dan aluntans n	nongemen s	trategis.				
c. I	Kecukupan dan pemutakhiran	data/informasi dan metodologi : K	evorage kn #	erelition in	i adalah	perulis		
	mampy menggungha	data/informasi dan metodologi: K n pundekatar terpadu ya ta yang digunakan eur	and musavn	ghan met	de kval	itatix dan		
	Kerantitatif. Da	ta yang digunahan eu	kup dan m	te, lehir.		, , ,		
	1/ 1: the suite may	1: 151 chingga	-Grindele	Scoper &	· Quas	+//2		
	Wall to The	as terbitan: I'm baik, suhingga		0		.,)		
e I	ndikasi Plagiat		-,	- 0:1	1,	. /-		
0.1	Autil 1 1 1 1 1 1 1 1 1 1 1 1 1 1 1 1 1 1 1	al topindilogs places	. Hal un	dapat dil	hat pero	a ul con		
	Circles has Troc	16% On he iter	maker's make	1/2				
C 1	reserving liber	ak terindikasi plagiasi ar 16% Dan per item linjer Dengen & De	y que con su					
I. I	Resesuaian bidang ilmu:	linier Donade L.a	10	diamet				
	orthel (M	linjer Dengele L'De	and mero	wurans				
		S	Surakarta, 🚹 🎜	the nona				

*Dinilai oleh dua Reviewer secara terpisah

**Coret yang tidak perlu

Prof. Doddy Setiawan., SE., MSi,. Ph.D, Ak

NIP. 197502182000121001

Reviewer 1/2

Jabatan : Guru Besar Pangkat, Gol Ruang : Pembina Tingkat I / IV/b

: Fakultas Ekonomi dan Bisnis Unit Kerja

Bidang Ilmu : Akuntansi